HARTLAND 2022






# introducing HARTLAND

our newest, most innovative ink-jet tiles yet, the HARTLAND tile range imitates the beauty of natural stone seamlessly


designed by our team in Exeter and manufactured in Italy, exclusively for Original Style, HARTLAND offers realistic veining, in three sumptuous neutral tones, all with rustic chipped edges to create a natural stone-effect with all the practicalities of Italian porcelain



## why HARTLAND?

- created to fulfil a need identified by our sales team and dealer network
- designed in-house to our own brief, but made in Italy to capitalise on their porcelain expertise
- developed to appeal to a wide range of end customers
- versatile suitable for a range of interior styles
- priced competitively to maximise sales





## HARTLAND specifications

- rectified porcelain with a chipped edge finish
- smooth, easy-to-clean surface with low slip potential (PTVW Shod 36+)
- three ultra realistic stone-effect colours
- inkjet printed with an exceptional 15 face variations per colour
- core format: 900 x 600mm in all colours
- other formats: 600 x 600 & 600 x 300mm initially in beige only




## HARTLAND colours


Abbey (beige)




Priory (white)



Chapel (grey)







### Abbey (beige)

ideal for the classic heritage 'farmhouse' style

three formats to allow multiple pattern options and a more traditional look for period properties, with a warm country cottage feel

offers Earthworks style but with Tileworks benefits



# Abbey (beige) pairing suggestions

classic heritage: focus on a more traditional format and finish to add that heritage vibe

#### Artworks

- 1 Lily Satin field tile
- 2 Imperial Ivory field tile

#### Winchester

- 3 Artisan Ickworth field tile
- 4 Classic Tarragon 5" field tile
- © Cosmopolitan Chestnut field tile







900 × 600 **IM-0026637** 

### Priory (white)

ideal for a contemporary traditional style

the large format is ideal for new build houses and renovations with large family living spaces and an emphasis on light and simplicity




# Priory (white) pairing suggestions

contemporary traditional: play with more contemporary formats and finishes to create that modern elegance

#### Winchester

- 1 Metropolitan Chalk 200mm brick
- ② Arcadian Porcelain 300mm brick
- 3 Arcadian Danube 200mm brick
- © Cosmopolitan Tayberry 300mm brick







900 x 600 **IM-0026638** 

### Chapel (grey)

ideal for modern elegance

soft grey tones offer a cooler, more modern feel to living spaces in new builds and renovations



# Chapel (grey) pairing suggestions

modern elegance: experiment with textures and larger format pairings to create a contemporary, clean space

